
Transportation Services by the Numbers





Historical Permits Issued as of December





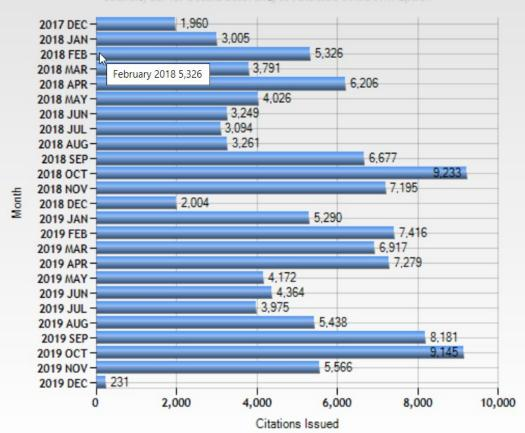
Transit Cost Metrics (FY 2019)

	2019	2018	2017
Cost Per Passenger	\$1.24	\$1.13	\$1.11
 Cost Per Service Mile 	\$4.15	\$4.40	\$4.65
Cost Per Service Hour	\$59.60	\$55.68	\$54.47

Citations Dashboard

Citations By Month

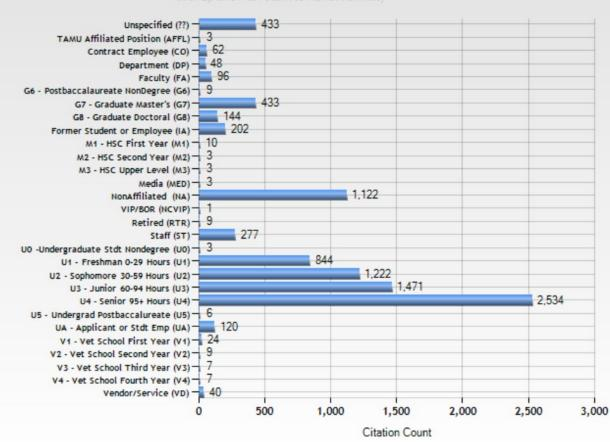
Click any bar for details according to selected Drill Down option



TAMU Class

Citation Counts by TAMU Class for October 2019

Click up arrow to return to Month summary



Transit Dashboard Late

